



- Absolute, sealed and gauge ranges
 10 to 500 bar [150 to 7 500 psi]
- High temp. operation from -40 up to 220 °C [-40 to 428 °F]
- Stainless steel construction
- Amplified output available
- For static and dynamic applications
- Optional IP67 Ingress Protection

DESCRIPTION

The **XPC10** is a miniature pressure transducer specifically designed to measure static and dynamic pressures in temperatures from -40 to 220 °C [-40 °F to 428 °F] (unamplified models). Constructed of stainless steel, the rugged XPC10 is suitable for corrosive liquids and gases in a wide variety of harsh environments. For ease of installation and long term performance, this miniature pressure sensor incorporates Measurement Specialties' cutting edge SanShiftTM technology that eliminates zero shifts caused by installation torque. The core technology of the **XPC10** consists of a foil strain gage wired in a Wheatstone bridge circuit to provide excellent temperature stability.

An on-board amplifier is optionally available (A1) for all ranges.

A **PT1000** temperature probe is optionally available for all ranges as a custom design.

FEATURES

APPLICATIONS

- Low Installation Torque Sensitivity
- M10x1 or 3/8-24UNF thread
- Linearity up to ±0.25% F.S.
- For Static and Dynamic Applications
- Aerospace
- Test benches
- Oven monitoring equipment
- · Cooling regulation systems

STANDARD RANGES

Full Sca	ale (FS)	R	eferencial press	Linearity & Hysteresis combined	
bar	psi	Absolute	Gauge	Sealed	(%FS)
10*	150	•	•	•	±0.5%
20	300	•	•	•	±0.3%
35	500	•	•	•	±0.3%
50	750	•	•	•	±0.3%
70	1K	•	•	•	±0.3%
100	1.5K			•	±0.25%
200	3K			•	±0.25%
350	5K			•	±0.25%
500	7.5K			•	±0.25%

The **psi** range models are only supplied with imperial thread design.

The bar range models are only supplied with metric thread design.

*Lower pressure range 5 bar [75 psi] on request as custom design.



TEMPERATURE CHARACTERISTICS

Full Scale (FS) Operating Temperature Range (OTR)			d Temperature e (CTR)	ZeroShift in CTR	Sensitivity Shift in CTR		
bar	psi	Celsius	Fahrenheit	Celsius	Fahrenheit	/50°C	/50°C
10	150	-40 to 220°C	-40 to 428°F	0 to 150°C	32 to 300°F	< ±1%FS	< ±1%
20	300						
35	500			1			
50	750					1	
70	1K						
100	1.5K	1		I			
200	3K	1		1			
350	5K	1				1	
500	7.5K	1		1	I	1	I

Temperature notes

For sensor which integrated the A1 amplifier: OTR = -40°C to 120°C [-40°F to 250°F], CTR = 0 to 80°C [32°F to 170°F]

MECHANICAL CHARACTERISTICS

Full Sca	ale (FS)	Pressu	ıre limit	Tightenii	ng Torque	Max. tighter	ning Torque
bar	psi	Without damage	Without destruction	N.m	lbf.in	N.m	lbf.in
10	150	1.5x FS	3x FS	5	44	10	88
20	300		1		I	I	
35	500		1	-	[1	
50	750		I				
70	1K		1		I	1	I
100	1.5K		1		I	I	I
200	3K		1		[1	
350	5K						
500	7.5K			I	I		

Notes

- 1. Material: Body and flush diaphragm in stainless steel; laser welded. A titanium construction is on request.
- 2. One Self-centred "FKM" sealing ring Ø 16x2 is supplied with the sensor. Operating temperature is -30°C to 200°C [-20°F to 390°F] static; down to -40°C to 220°C [-40°F to 428°F] for short durations.
- 3. Specific threads lengths on request.
- 4. Protection Index: IP50
- 5. Electrical Termination: Shielded Ø3 mm cable with 4 wires (AWG30)



ELECTRICAL SPECIFICATIONS

NON-AMPLIFIED VERSION

Full	Scale (FS)	Frequency	Power	Full Scale Output	Offset	Input Impedance	Output Impédance
bar	psi	resonnance	supply	(FSO)	0001	Ze	Zs
10	150	34 kHz	10 Vdc	12 mV	$< \pm 0.5$ mV	$500~\Omega$	$350~\Omega$
20	300	50 kHz		I	I		
35	500	70 kHz					
50	750	80kHz		1	1	1	
70	1K	95 kHz			1		
100	1.5K	110 kHz			I		
200	3K	155 kHz			1		
350	5K	220 kHz		1	1		
500	7.5K	250 kHz	I		1		1

AMPLIFIED VERSION (A1)

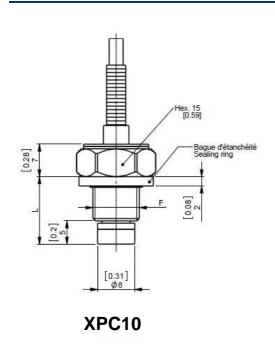
Full Sp	oan (FS)	Bandwidth	Power supply	Full Scale Output	Offset	Consumption	Output Impédance
bar	psi			(FSO) (2)			Zs (5)
10	150	600 Hz	10 to 30Vdc	4 ±0.2V	$0.5 \pm 0.2 V$	<50 mA	1 000 Ω
20	300		I	I	I		
35	500		I	I	I		I
50	750	1	I	I	I		1
70	1K		I	1	1		I
100	1.5K		I	I	I		1
200	3K		I	1	I		I
350	5K		I	I	I		1
500	7.5K	1	1	1			I

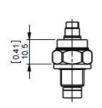
Notes

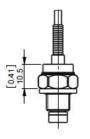
- 1. All values are typical at temperature 20±1°C.
- 2. Output signal: 0.5 to 4.5Vdc for A1 option.
- 3. Standard output signal, custom outputs available on request.
- 4. Insulation under 50Vdc ≥100MΩ
- 5. Output impedance standard 1k Ω , available <100 Ω on request.
- 6. CE certification according to EN 61010-1, EN 50081-1, EN 50082-1.



DIMENSIONS & WIRING SCHEMATIC



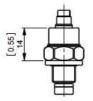




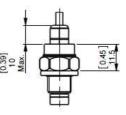
XPC10-*-SC

XPC10-*-A1

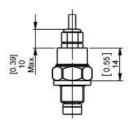




XPC10-*-A1-SC







XPC10-*-A1-P7

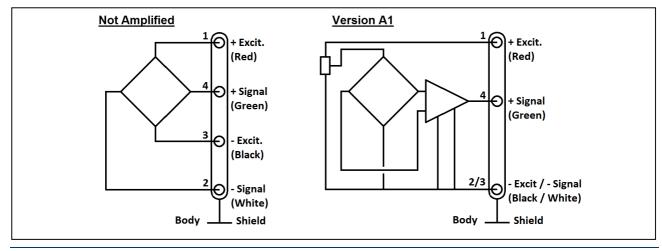
Dimensions Metric & Imperial

	XPC10-M	XPC10-X
F (thread)	M10x1	3/8-24UNF
L (mm)	14.5	13.1
L (in)	[0.57]	[0.52]

Integral connector (SC option):

Base ref. CMR-02D-04P

Supplied Accessories: mating plug CMR-02-B-04S with 2m cable ref. FMC-COM-4B-L2M





OPTIONS

ZI: Zero shift in CTR <0.75% F.S. / 50 °C [/100 °F]

Z02: CTR -40 to 60 °C [-40 to 140 ° F] **Z35**: CTR 20 to 120 °C [70 to 250 ° F]

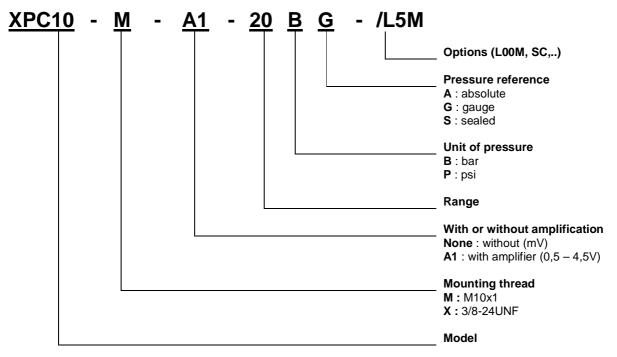
Z38: CTR +20°C à +200°C [70 to 390°F] (not compatible with A1 and P7 option)

SC: Connector output, mating plug supplied with 2 m cable [6.6 ft]

P7: IP67 protection / -20°C to +150°C [0°F to 300°F] (not compatible with gauge model)

L00M: special cable length, replace "00" with total length in meters (standard length 2,0 m [6,6 ft])

ORDERING INFORMATION



NORTH AMERICA

Measurement Specialties, Inc.
Vibration Design Center
32 Journey - Suite 150
Aliso Viejo, CA 92656
United States USA
Tel: 1-949-716-0877
t&m@meas-spec.com

EUROPE

Measurement Specialties
(Europe), Ltd.
26 Rue des Dames
78340 Les Clayes-Sous-Bois,
France
Tel: +33 (0) 130 79 33 00
cs.lcsb@meas-spec.com

ASIA

Measurement Specialties
(China), Ltd.
No. 26 Langshan Road
Shenzhen High-Tech Park (North)
Nanshan District, Shenzhen
518057
China
Tel: +86 755 3330 5088
pfg.cs.asia@meas-spec.com

The information in this sheet has been carefully reviewed and is believed to be accurate; however, no responsibility is assumed for inaccuracies. Furthermore, this information does not convey to the purchaser of such devices any license under the patent rights to the manufacturer. Measurement Specialties, Inc. reserves the right to make changes without further notice to any product herein. Measurement Specialties, Inc. makes no warranty, representation or guarantee regarding the suitability of its product for any particular purpose, nor does Measurement Specialties, Inc. assume any liability arising out of the application or use of any product or circuit and specifically disclaims any and all liability, including without limitation consequential or incidental damages. Typical parameters can and do vary in different applications. All operating parameters must be validated for each customer application by customer's technical experts. Measurement Specialties, Inc. does not convey any license under its patent rights nor the rights of others.