

# High Performance DC Response Ultra-Stable MEMS Accelerometer Advanced Temp Compensation Hermetically Sealed

The Model 4810A is an ultra-stable MEMS accelerometer in a welded stainless steel package. The accelerometer offers an amplified signal conditioned output in ranges from ±2 to ±500g. The model 4810A incorporates a gas damped silicon MEMS sensing element that incorporates mechanical overload stops for shock protection to 5,000g and a wide bandwidth from DC to 2000Hz.



- ±2g to ±500g Dynamic Range
- 8-36Vdc Excitation Voltage
- Hermetically Sealed, Detachable Cable
- Integral Cable Option, Model 4810B
- Gas Damped MEMS Element
- Temperature Compensated

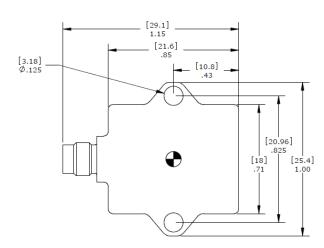
#### **APPLICATIONS**

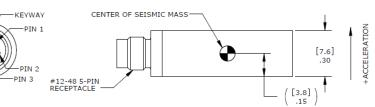
- Low Frequency Monitoring
- Transportation
- Flight Testing
- Machine Control
- Road Vehicle Testing
- Trains

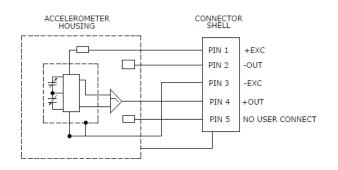




### dimensions







PIN 5

## **Model 4810A Accelerometer**



Passband

## performance specifications

All values are typical at +24°C, 100Hz and 12Vdc excitation unless otherwise stated. Measurement Specialties reserves the right to update and change these specifications without notice. Standard product parameters are described in PSC-1004 for Plug & Play DC Accelerometers.

Parameters									
DYNAMIC									Notes
Range (g)	±2	±5	±10	±20	±50	±100	±200	±500	
Sensitivity (mV/g)	1000	400	200	100	40	20	10	4	
Frequency Response (Hz)	0-250	0-700	0-1000	0-1000	0-1000	0-1500	0-1500	0-1500	±5%
Natural Frequency (Hz)	700	800	1000	1500	4000	6000	8000	10000	
Non-Linearity (%FSO)	±1.0	±1.0	±1.0	±1.0	±1.0	±1.0	±1.0	±1.0	
Transverse Sensitivity (%)	<3	<3	<3	<3	<3	<3	<3	<3	<1 Typical
Damping Ratio	0.7	0.7	0.7	0.7	0.7	0.7	0.6	0.5	
Shock Limit (g)	5000	5000	5000	5000	5000	5000	5000	5000	
Residual Noise (µV RMS)	600	750	800	800	800	400	400	400	Passband

#### **ELECTRICAL**

Spectral Noise (µg/√Hz)

Zero Acceleration Output (mV) ±50 Differential Excitation Voltage (Vdc) 8 to 36 Excitation Current (mA) <5 Bias Voltage (Vdc) 2.5 Full Scale Output Voltage (V) ±2 Output Resistance (Ω) <100 Insulation Resistance (M $\Omega$ ) >100 @100Vdc Turn On Time (msec) <100 **Ground Isolation** Isolated from Mounting Surface

#### **ENVIRONMENTAL**

Thermal Zero Shift (%FSO/°C) ±0.004 Typical Thermal Sensitivity Shift (%/°C) ±0.010 Typical Operating Temperature (°C) -55 to 125

Storage Temperature (°C) -55 to 125 Humidity Hermetically Sealed, IP67 <sup>1</sup>

#### **PHYSICAL**

Case Material Stainless Steel

Weight (grams)

Mounting 2x #4 or M3 Screws Mounting Torque 6 lb-in (0.7 N-m)

Calibration supplied: CS-FREQ-0100 NIST Traceable Amplitude Calibration from 20Hz to ±5% Frequency Response Limit

Supplied accessories: AC-A02285 2x #4-40 (7/16 length) Socket Head Cap Screw and Washer

Optional accessories: AC-D02669 Triaxial Mounting Block

340A-XXX Cable Assembly, #28 AWG, -54 to +121°C (XXX designates length in inches, 5ft standard) 343-XXX Cable Assembly, #28 AWG, -40 to +85°C (XXX designates length in inches, 5ft standard)

316

516

1033

2582

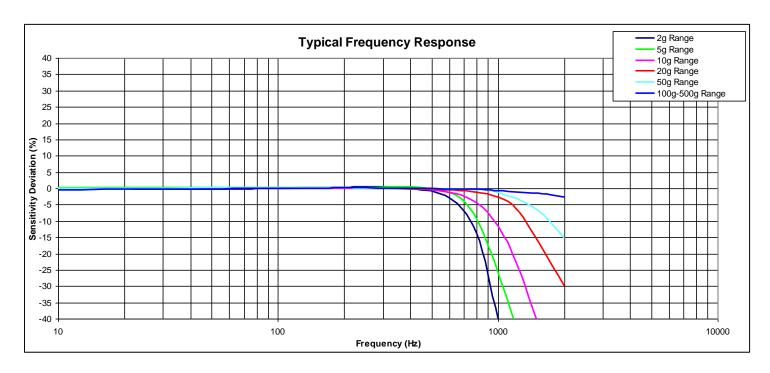
121 3-Channel Precision Low Noise DC Amplifier

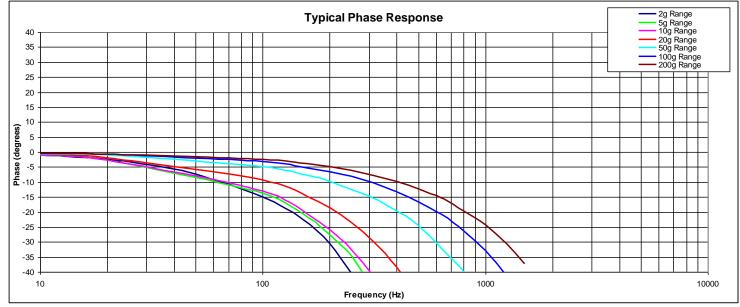
The information in this sheet has been carefully reviewed and is believed to be accurate; however, no responsibility is assumed for inaccuracies. Furthermore, this information does not convey to the purchaser of such devices any license under the patent rights to the manufacturer. Measurement Specialties, Inc. reserves the right to make changes without further notice to any product herein. Measurement Specialties, Inc. makes no warranty, representation or guarantee regarding the suitability of its product for any particular purpose, nor does Measurement Specialties, Inc. assume any liability arising out of the application or use of any product or circuit and specifically disclaims any and all liability, including without limitation consequential or incidental damages. Typical parameters can and do vary in different applications. All operameters must be validated for each customer application by customer's technical experts. Measurement Specialties, Inc. does not convey any license under its patent rights nor the rights of others.

<sup>&</sup>lt;sup>1</sup> Mating cable needs to also have minimum IP67 rating and be properly sealed to accel connector in accordance with IEC 60529.



## performance specifications





# ordering info

PART NUMBERING Model Number+Range

4810A-GGGG-C

I\_\_\_\_\_Range (0010 is 10g)

\_\_\_\_\_Electrical Interface (A; Connector, B; Integral Cable)

Example: 4810A-0010-C

Model 4810A, 10g, Connector