





Advanced Temp Compensation
Gas Damped, DC Response
Amplified, Signal Conditioned
MEMS Accelerometer

The Model 4602 is designed for both static and dynamic measurements in critical and demanding applications. The accelerometers are available in ranges from ±2 to ±500g and offers outstanding thermal performance. The model 4602 is temperature compensated from -55°C to +125°C. The accelerometers incorporate a gas damped MEMS sensing element with integral over-range stops for high-g shock protection.

FEATURES

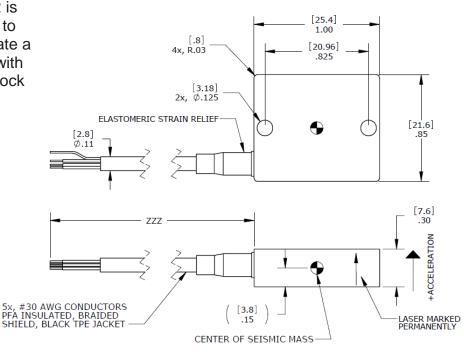
- ±2g to ±500g Dynamic Range
- Amplified Output
- Low Power Consumption
- Gas Damping
- Integral Strain Relief
- DC, Low Frequency Response
- 8 to 36Vdc Excitation Voltage

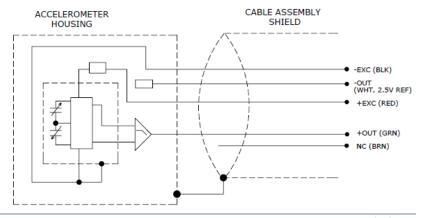
APPLICATIONS

- Flight Testing
- Flutter and Nacelle Vibrations
- Structural Testing
- Test and Instrumentation
- Performance Testing
- Transportation



dimensions





Model 4602 Accelerometer



Differential

@100Vdc

performance specifications

All values are typical at +24°C, 100Hz and 12Vdc excitation unless otherwise stated. Measurement Specialties reserves the right to update and change these specifications without notice. Standard product parameters are described in PSC-1004 for Plug & Play DC Accelerometers.

Parameters								
DYNAMIC								Notes
Range (g)	±2	±10	±30	±50	±100	±200	±500	
Sensitivity (mV/g)	1000	200	67	40	20	10	4	
Frequency Response (Hz)	0-200	0-800	0-1000	0-1200	0-1500	0-1500	0-1500	±5% ¹
Frequency Response (Hz)	0-400	0-1000	0-1300	0-1700	0-2000	0-2000	0-2000	±1dB
Non-Linearity (%FSO)	±0.5	±0.5	±0.5	±0.5	±0.5	±0.5	±0.5	
Transverse Sensitivity (%)	<2	<2	<2	<2	<2	<2	<2	<1 Typical
Damping Ratio	0.7	0.7	0.7	0.7	0.7	0.6	0.5	
Shock Limit (g)	2000	5000	5000	5000	5000	5000	5000	
Residual Noise (µV RMS)	500	300	350	400	400	400	400	Passband
Spectral Noise (μg/√Hz)	35	75	197	316	516	1033	2582	Passband

ELECTRICAL

Zero Acceleration Output (mV) ±50 Excitation Voltage (Vdc) 8 to 36 Excitation Current (mA) <5 Bias Voltage (Vdc) 2.5 Output Resistance (Ω) <100 Insulation Resistance (M Ω) >100 Turn On Time (msec) <100

Ground Isolation Isolated from Mounting Surface

ENVIRONMENTAL

Storage Temperature (°C)

Thermal Zero Shift (%FSO/°C) Typical ±0.008 Thermal Sensitivity Shift (%/°C) ±0.010 Typical Operating Temperature (°C) -55 to 125 Compensated Temperature (°C)

PHYSICAL

Case Material Anodized Aluminum

Cable 5x #30 AWG Conductors PFA Insulated, Braided Shield, TPE Jacket

-55 to 125

-55 to 125

Weight (grams)

Mounting 2x #4 or M3 Screws Mounting Torque 6 lb-in (0.7 N-m)

Calibration supplied: CS-FREQ-0100 NIST Traceable Amplitude Calibration from 20Hz to ±5% Frequency Response Limit 1

Supplied accessories: AC-A02285 2x #4-40 (7/16 length) Socket Head Cap Screw and Washer

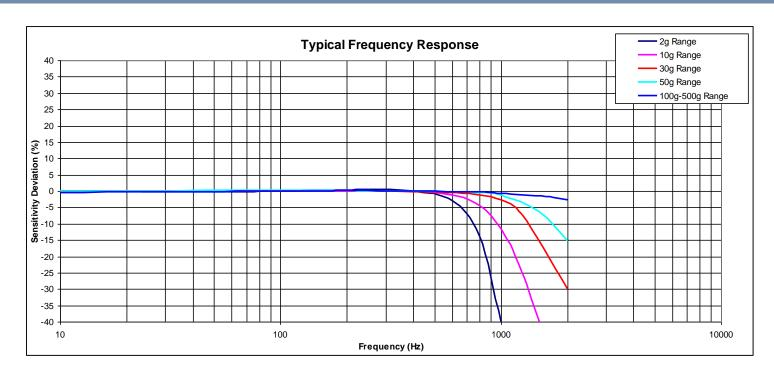
Optional accessories: AC-D02669 Triaxial Mounting Block

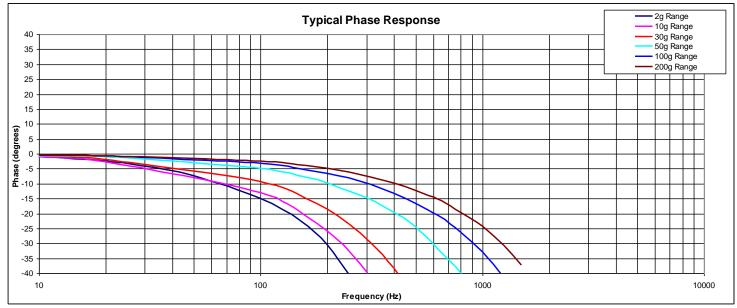
> 121 Three Channel DC Differential Amplifier

The information in this sheet has been carefully reviewed and is believed to be accurate; however, no responsibility is assumed for inaccuracies. Furthermore, this information does not convey to the purchaser of such devices any license under the patent rights to the manufacturer. Measurement Specialties, Inc. reserves the right to make changes without further notice to any product herein. Measurement Specialties, Inc. makes no warranty, representation or guarantee regarding the suitability of its product for any particular purpose, nor does Measurement Specialties, inc. assume any liability arising out of the application or use of any product or circuit and specifically disclaims any and all liability, including without limitation consequential or incidental damages. Typical parameters can and do vary in different applications. All operating parameters must be validated for each customer application by customer's technical experts. Measurement Specialties, Inc. does not convey any license under its patent rights nor the rights of others



performance specifications





ordering info

PART NUMBERING Model Number+Range+Cable Length

4602-GGG-ZZZ-C-XX

Optional Dash Numbers
-01 4-pole LP filter option
-02 8-pole LP filter option

Example: 4602-010-060-C

Model 4602, 10g, 060" (5ft) Cable